

IT-ES605-IM-2D(RS-485)

5 ports Industrial Managed Ethernet Switch with 2 ports RS485/422

Features

- 1. Support 5 ports 10/100Mbps Ethernet and 2 ports RS485/422.
- 2. SW-RingTM (recovery time < 20 ms at full load).
- 3. Support 2 ports RS485/422 to Ethernet.
- 4. Support AT command.
- 5. Support alarm output.
- 6. Support WEB setting, east to management.
- 7. Accord to Industrial 4 grades.
- 8. IP30 protect grade, high strength iron shell, DIN Rail installation.















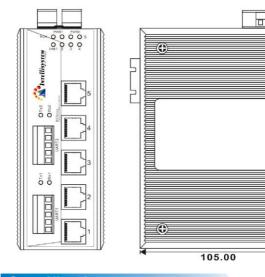
Introduction

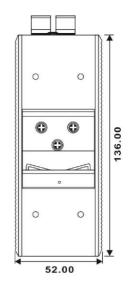
IT-ES605-IM-2D(RS-485) Industrial Ethernet switches integrated serial device server function, it adopt SW-Ring redundant technology (Recovery time <20ms), users can set the redundant easily to increase network reliability, furthermore, IT-ES605-IM-2D(RS-485) can support 2 ports RS485/422, AT command and alarm output. It adopted no fan, low power consumption design,

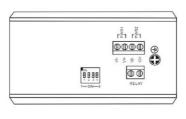
IP30, corrugate high strength iron shell, the performance is more steadily. It accorded with CE, FCC standard and Industrial 4 grades, DIN rail installation and wide operating temperature (-40~75°C), it can satisfied some kinds of industrial environment, it can provide reliable and quickly solution for your Ethernet device.

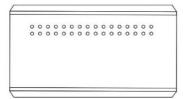
Dimensions and appearance

Unit (mm)









Specifications

Technology

Standard:

IEEE802.3, IEEE802.3u, IEEE802.3x

Flow control:

IEEE802.3x, back pressure control

Interfaces

Ethernet port: 10/100Base-TX, RJ45, full/half duplex and

MDI/MDI-X self-adaption

Alarm terminal block:

2 bits 7.62mm terminal block,



1 relay alarm output,

Electric load capacity:1A@30VDC RS485/422: 5 bits terminal block

Exchange of attributes

Transmission: store and forward

Bandwidth: 12G Memory: 1Mbits MAC address: 2K

Indicators
Working: Run
Interface: Link1~5

Power supply: PWR1, PWR2 RS485/422 data: TX, RX

Power supply

Power input: 24VDC (12~48VDC)

Terminal block: 4 bits 7.62mm terminal block No-load power consumption: 1.3W@24VDC Full-load power consumption: 1.9W@24VDC

Support redundant protection
Support over-current protection
Support reverse connection protection

Environmental

Operating Temperature: -40 to 75°C

Storage Temperature: -45°C to 85°C

Ambient Relative Humidity: 10 to 95% (non-condensing)

Mechanical

Shell: IP30, high strength iron shell.

Installation: DIN Rail

Weight: 900g

Dimensions (W \times H \times D): 136mm \times 52mm \times 105mm

Standards

EMI: FCC Part 15, CISPR (EN55022) class A

EMS: EN61000-4-2 (ESD), Level 4

EN61000-4-4 (EFT), Level 4 EN61000-4-5 (Surge), Level 4 EN61000-4-6 (CS), Level 3 EN61000-4-8, Level 5 Shock: IEC 60068-2-27 Free fall: IEC 60068-2-32

EN61000-4-3 (RS), Level 3

Warranty

Warranty time: 5 years

Vibration: IEC 60068-2-6

Certifications

CE, FCC, RoHS, PAL, UL508 (pending)

Ordering informations

Option model	Port				Power
Standard model	100M Ethernet	100M fiber (SC/ST/FC)	Serial port		
		SM or MM	RS-232	RS-485/RS-422	
IT-ES605-IM-1F-2D(RS-485)	4	1	_	2	
IT-ES605-IM-1F-2D(RS-232)	4	1	2	_	12~48VDC
IT-ES605-IM-2F-2D(RS-232)	3	2	2	_	
IT-ES605-IM-2F-2D(RS-485)	3	2	_	2	
IT-ES605-IM-2D(RS-485)	5	_	_	2	
IT-ES605-IM-2D(RS-232)	5	_	2	_	